

Versions with and without tablature

Online streaming audio files ~ with and without melody

www.RobertAnthonyPublishing.com

Foreword and Instructions

"A little effort over a long period of time..."

Quick Start Guide:

- Break the binding in so the book will lie flat on the music stand.
- Choose a song to work on. Study the music until the song is memorized.
- 3) Go to www.RobertAnthonyPublishing.com and find the link for the play-along music. It will be immediately below the picture of this book.
- 4) Play along with the version that includes the melody, and then move on to the version that has only the backing music.
- 5) Practicing for short, frequent periods is more effective than practicing for longer, infrequent periods.

In Detail:

Easy Play-Along Christmas Carols was designed to be a useful tool for musicians to improve several skills.

First, you will want to break the binding in so that the book will lay flay on a music stand. I plan on posting a video link on www.RobertAnthonyPublishing.com on how I recommend doing so.

Next, there are two versions of each song. Using the first (version with assistance — note names in the note heads, all fingerings, tablature, etc.) will help you to acquire the skills to read the second, unassisted version. For those who can not yet read the second version, I recommend studying the first, assisted version and switching to the notation-only (second) version prior to having memorized the song. Doing this will surely improve your reading skill.

Moreover, once you can play a song well, playing along with the practice tracks posted below the picture of this book is helpful to developing your ability to play in-time with a metronome. Each backing track has a version with the melody, and without the melody, and the backing tracks are available at several tempos — the slowest may not necessarily be the easiest for you to play along with. If you are struggling, try some of the other tempos.

In the near future, I plan on posting a video about how to develop the ability to play along with a metronome, which — essentially — is what you will be doing by playing along with the backing tracks.

Finally, these instructions are likely to evolve as I continue to use these arrangements with my own students, and as I start to get feedback others studying from this book. Check back at www.RobertAnthonyPublishing.com for updates and / or instructional video links every so often.

Easy Play-Along Christmas Carols for Guitar

Robert Anthony
Two arrangements of each song!

First Arrangement: With tablature

Second Arrangement: Standard notation only

This book has been designed to improve your reading and playing skills while practicing the essential collection of Christmas favorites!

www.RobertAnthonyPublishing.com

© 2023 Robert Anthony Publishing
Cover Artwork ® Can Stock Photo / leonidtit / Seamartini.

Table of Contents

- 4 Foreword
- 6 Angels From the Realms of Glory
- 8 Angels We Have Heard on High
- 12 Auld Lang Syne
- 14 Away in a Manger
- 16 The Boar's Head Carol
- 18 Bring a Torch
- 22 Carol of the Bells
- 24 Christ Was Born on Christmas Day
- 26 Coventry Carol
- 28 Deck the Halls
- 32 Ding Dong! Merrily on High
- 36 The First Noel
- 40 The Friendly Beasts
- 42 From Heaven Above to Earth I Come
- 44 Gesú Bambino
- 46 Go Tell it on the Mountain
- 50 God Rest Ye Merry Gentlemen
- 54 Good Christian Men, Rejoice
- 58 Good King Wenceslas
- 60 Hallelujah Chorus
- 64 Hark! The Herald Angels Sing
- 68 Here We Come A-Wassailing
- 72 The Holly and the lvy
- 74 It Came Upon the Midnight Clear
- 78 Jesu, Joy of Man's Desire
- 82 Jingle Bells
- 86 Jolly Old St. Nicholas
- 88 Joy to the World
- 90 Noel! Noel!
- 92 O Christmas Tree
- 96 O Come All Ye Faithful
- 100 O Come, O Come, Emmanuel
- 104 O Little Town of Bethlehem
- 106 Ode to Joy
- 108 Once in Royal David's City
- 110 Silent Night
- 114 Toyland
- 118 The Twelve Days of Christmas
- 122 Up On the Housetop
- 126 We Three Kings
- 130 We Wish You a Merry Christmas
- 134 What Child is This?
- 138 While Shepherds Watched Their Flocks

Foreword,


There are two versions of every song presented in this book. The first has includes tablature, while the second has only standard notation. Abridged lyrics are included as a guide through the songs.

The goal of the student is to transition to the second version prior to memorizing the song to enhance reading and aural skills. In short, this book has been designed to improve your musical skill level.


Simple backing tracks are linked below the picture of this book for practice purposes on my website:


www.RobertAnthonyPublishing.com

Major Scales in First Position



Auld Lang Syne





Auld Lang Syne

